Quick, safe through the contact



point Our thin saw are designed to avoiding any cut of soft tissue, but really effective when between interproximal zone to open quickly, safely and under control the contact point

Gentle correction / reduction

of Enamel Precise and safe tools with less agressive diamond grit, to reduce vibration feelings during treatment, and quite less treatment time, so more comfortable and totally safe for the patient.

Predefined thickness classes

0.1 to 0.5mm Defined according to different thickness classes. Thus, you already knwo how enamel you will remove from a patient's teeth before even starting the treatment. Simply and safely remove exactly the necessary amount of enamel, avoiding any over reduction.





As an orthodontist I perform a fairly amount of IPR. I have tested a lot of different tools for IPR. BUT the Dentasonic-system is really a gamechanger for me. For every part of the system (handpieces, metalstrips and resinstrips) you can see and feel the swiss quality. The diamond grit on the strips is perfect for non invasive interproximal reduction without damaging the enamel. Dentasonic is the golden standard in IPR.

Dr. Oliver Liebl / Klammeraffe - KFO

Perfect final polishing

Final polishing with PoliStrip that guarantee you a perfect polished treated zone, even smoother that natural enamel. No issues about caries.

Absolute freedom of movement the evolution in IPR





1- Reciprocating IPR head 1:1 1– Blister of 12 pcs Aligner Set DSA-S12 1– Blister of 12 pcs PoliStrip RPS-15

Developed by



DS DENTASONIC SA Via Piodella 12 CH-6933 Muzzano

Official Distributor:

Authorized Distributor



European Representative: QuaSer S.r.l., Via Pian due Torri 19 00146 Rom

Some of the products and designations mentioned in the text are patented or copyrighted. The absence of a special reference or the 🐵 sign should not be interpreted as the absence of copyright protection. This publication is copyrighted. All rights, including those of translation, reprinting, and reproduction (also in the form of extracts) are reserved. No part of this publication may be reproduced or processed using electronic systems in any form or by any means (photocopying, microfilm, or other methods) without the editor's prior consent in writing. Colours and products subject to alterations. Printing errors excepted.

0



Authorized Distributor



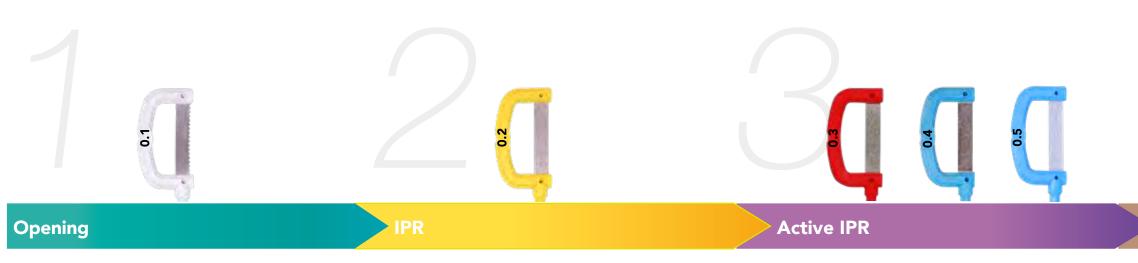
DENTA SONIC

Absolute freedom of movement

IPR-EVO Evolution in IPR

Aligner IPR prescription

for controlled, safe, and reliable result



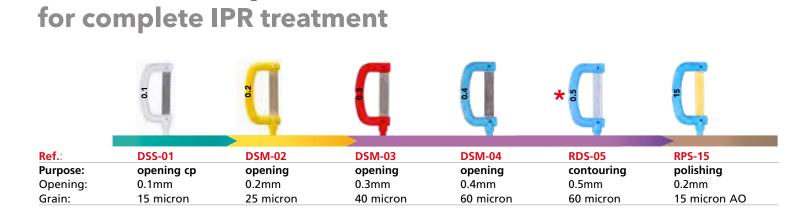
Open the contact point to provide an easy access to the interproximal surfaces. The opener has a thickness of only 0.1mm with a serrated edge. A minimally abrasive grift of 15 micron facilitates the opening procedure.

Essential strips

Start to reduce the enamel with an intermediate abrasive (25 micron) strip of 0.2mm thickness. Use the intermediate strips until they completely became passive in the interproximal space.


Reduce the interproximal enamel by means of the Diastrips (40 and 60 micron) with calibrated thickness of 0.3mm 0.4mm, ev. also resin *0.5 mm. Choose the adequate thickness according to the space required.

Advise: avoid using too aggressive diamond grits (90, 120 and 150 microns), they destroy the enamel!





All files are sterilizable and reusable DiaStrip files are compatible with all oscillating contra-angle handpieces available on the market. PoliStrip are disposable files, thus intended for one patient.



Finishing and Polishing

Finish the IPR procedures by polishing the treated interproximal surfaces with a resin PoliStrip (15 micron). Finishing and polishing procedures are required at the end of the protocol in order to guarantee more regular and homogeneous enamel surfaces avoiding the risks of morphological irregularities and caries.





head 1:1 suitable

for all reciproca-


ting automatic

strips









Reciprocating head 1:1 suitable for all reciprocating Proxo file

Rotating Push button head 16:1 16:1. For all RA suitable for all RA tools, with LED Light. contra-angle tools

Ultimative solution for better **IPR results**

Cordless and safe:

IPR-EVO is an easy-to-use universal system that is safe and effective in use.

Torque control, Torque sensor

The torque control ring up when over 90 % of the set torque is reached, and stop to work.

Small head

The extremely small head enlarges the field of vision and offers the best possible access to the treatment site.

Maximum comfort

Ergonomically shaped drive hand-piece for comfortable and fatique-free working.

Safety functions

The autoreverse and autoforward modes with automatic safety stop minimize the risk of file breakage.

360° rotating contra-angle attachment

The contra-angle attachment can be attached to the drive handpiece as required. This means flexible handle positions during treatment.





All RA Endo file All Discs (RA)



